CHAMPION IRON IRON

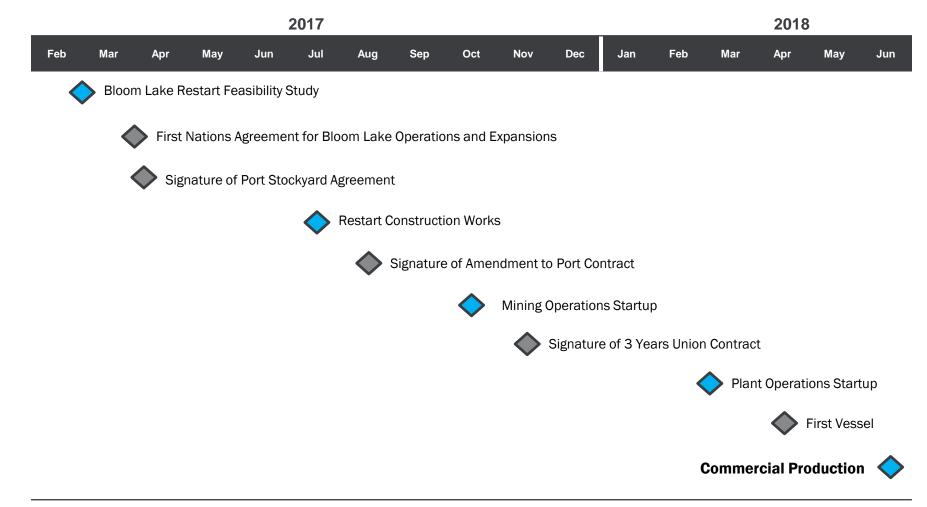
AGM August 17th 2018

CHAMPION IRON IRST GRADE MINING DEVELOPMENT

Bloom Lake Restart Project

Bloom Lake Restart Project





Bloom Lake Restart Project Bloom Lake Aerial Photo





Bloom Lake Restart Project Investment highlights





Processing Plant

- \rightarrow Recovery circuit upgrade
- \rightarrow Equipment refurbishment
 - \rightarrow Plant operability and ruggedness improvement



Water and Tailings Management

- → Complete tailings dykes
- **25MS** → Tailings pumping system and pipeline improvements



Mine Operations

- \rightarrow Mine fleet overhaul
- **30MS** \rightarrow Ore body preparation work
 - \rightarrow 5 Months mining operations pre-start

Bloom Lake Restart Project Results







Project Cost



*At project closure 03-30-2018

Bloom Lake Restart Project Greenhouse Gas Reduction Measures



Iron Ore Conveyor System

Reduction of 3,400,000L of diesel 9,300 t/yr GHG



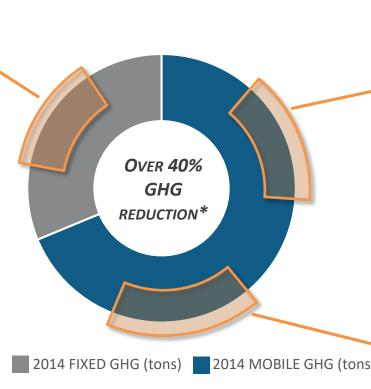
Tailings Pumping System Reduction of 4,900,000L of diesel

13,600 t/yr GHG





*Compared to 2014 emissions



Bloom Lake Restart Project Construction of Recovery Circuit








Bloom Lake Restart Project Crusher Restart





Bloom Lake Restart Project Crushed Ore Stockpile







Bloom Lake Restart Project Tailings Management Infrastructures





Bloom Lake Restart Project





CHAMPION IRON IRON

Q1 FY 19 Highlights



Q1 FY19 Operating Highlights

- ✓ Strong production ramp-up
- ✓ Operating indicators as planned
- ✓ Commercial production declared in June 2018

Operating Data		Q1 2019	Q4 2018	Q3 2018
Ore mined	WMT	4,647,874	2,158,651	574,783
Waste mined	WMT	3,372,870	2,280,737	1,973,341
Total mined	WMT	8,020,744	4,439,388	2,548,124
Strip ratio	waste:ore	0.7	1.1	3.4
Ore milled	WMT	4,244,040	1,754,331	0
Head grade	%	31.1	29.0	0
Recovery	%	77.1	76.3	0
Throughput	ТРН	2,230	2,014	0
Concentrate Tonnes produced	WMT	1,542,859	623,333	0
Concentrate Tonnes sold	DMT	1,740,369	0	0



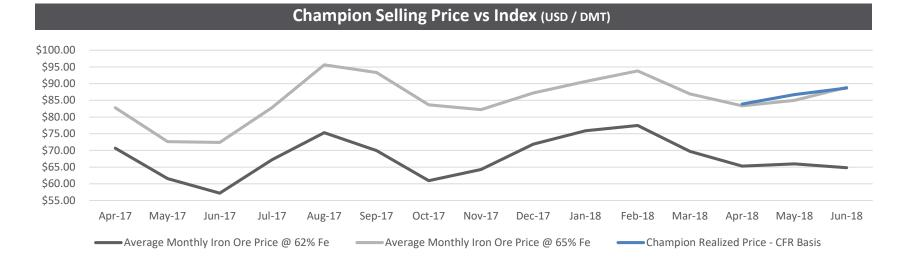
Q1 FY19 Finance Highlights (In Canadian dollars)

- ✓ First quarter with Sales and Profit
- ✓ Strong Cash Flow from Operations
- ✓ EBITDA progress

Results		Working Capital		
Sales	\$ 150.7M	Cash and cash equivalent	\$ 71.7M	
EBITDA	\$ 43.7M or 29%	Total Short Term Assets	\$ 186.6M	
Net Income	\$ 20.7M	Total Short Term Liabilities	\$ 118.1M	
Cash flow from Operations	\$ 44.3M	Working Capital	\$ 68.5M	
Cash Flow Per Share	\$ 0.16	Working Capital Ratio	1.6 : 1	

Q1 FY19 Highlights Iron Ore Price Trends





Q1 price analysis	Champion	P65%	P62%
CFR Price (USD / DMT)	\$87.84	\$85.72	\$65.34
Shipping ⁽¹⁾ (USD / DMT)	\$18.57	\$18.22	\$18.22
FOB Price (USD / DMT)	\$69.27	\$67.50	\$47.12
Premium above P62% (FOB basis)	+ \$22.15 / + 47%	n/a	n/a

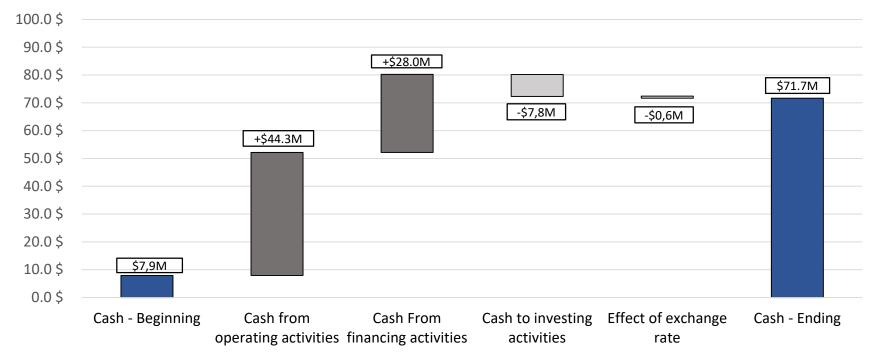
(1) Shipping cost reported under P65% and P62% refer to C3 index. C3 index represents shipping from Brazil to China.

Q1 FY19 Highlights



Q1 FY19 Cash Flow (In Canadian dollars)

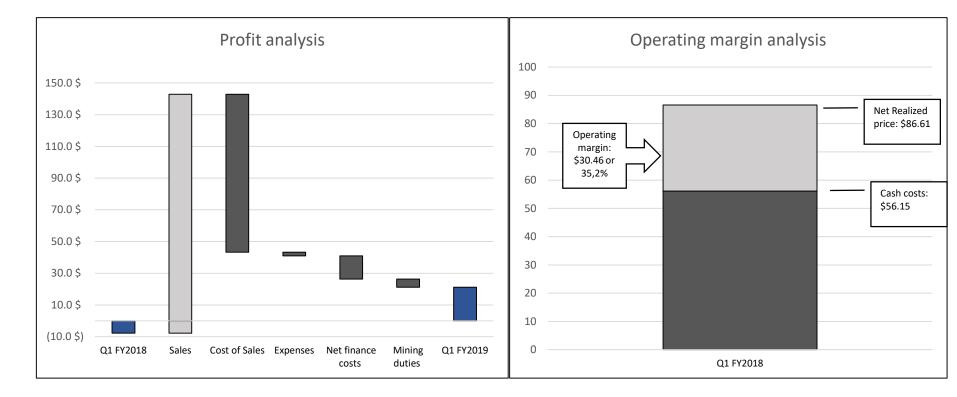
- ✓ Cash flow per share at \$0.16
- ✓ Strong Cash Flow from operations as a result of sales
- ✓ Cash from financing related to April drawdown on debt facility
- ✓ Cash to investing activities related to sustaining capex including stripping asset





Q1 FY19 Profit compared to Q1 FY 18 (In Canadian Dollars)

- ✓ Average net realized price of \$86.61
- ✓ Cash costs of \$56.15
- ✓ Operating realized margin at \$30.46



CHAMPION IRON IRON

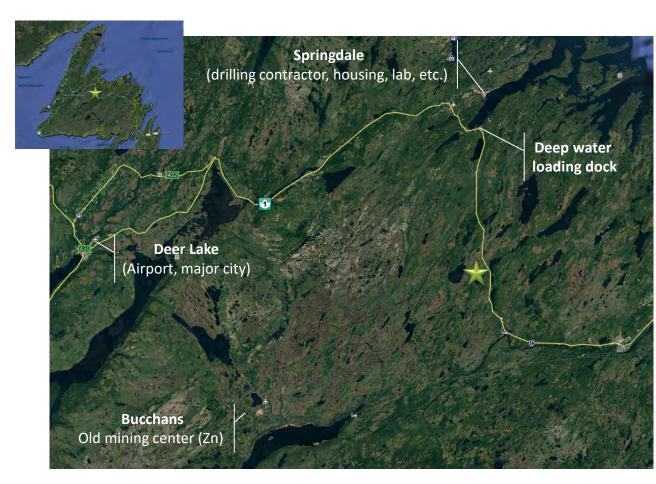
Exploration Update



Powderhorn

Location and Infrastructures

- Easy access to road, hydroelectricity, port
- ✓ Nearby towns includes
 - ✓ Springdale
 - ✓ Badger
 - ✓ Deer Lake
 - ✓ Bucchans





✓ 2018 results

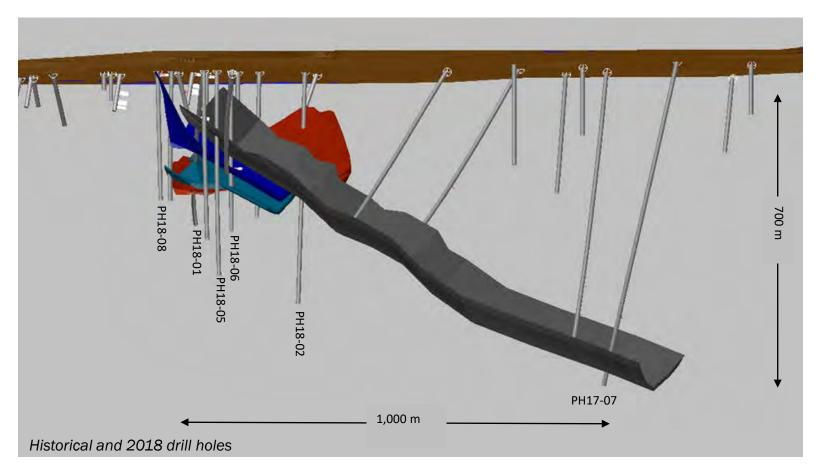
Hole Id	From	То	Width	Zn (%)	Cu (%)	Ag (g/t)
PH18-01	224.17	228.63	4.46	5.20	0.48	22
PH18-01	131.67	136.12	4.45	3.31	0.53	48
PH18-01	330.31	331.00	0.69	0.47	1.18	26
PH18-02	120.35	125.47	5.12	1.98	0.40	-
including	121.29	122.46	1.17	5.68	1.15	20
PH18-05	136.59	141.80	5.21	2.52	-	16
PH18-05	190.15	190.84	0.68	2.48	-	-
PH18-06	205.25	208.6	3.35	6.94	0.25	48
including	206.8	207.8	1.00	16.40	0.63	50
PH18-08	10.13	10.93	0.80	6.72	1.43	63
PH17-07	668.33	670.74	2.41	5.29	0.32	18
PH17-07	676.61	678.01	1.40	4.83	-	-



Exploration Update Powderhorn



✓ Preliminary geological model



CHAMPION IRON IRON

Questions