INVESTOR PRESENTATION

SEPTEMBER 2021



PREMIUM PRODUCT, TIER 1 JURISDICTION, HIGH QUALITY INFRASTRUCTURE

CHAMPION IRON 🖎

DISCLAIMER



TSX: CIA | ASX: CIA | OTCQX: CIAFF

This presentation (the "Presentation") contains information about Champion Iron Limited (the "Company"), current as at the date hereof or as at such earlier date as may be specified herein. This Presentation does not constitute or form part of and should not be construed as, an offer to sell or issue or the solicitation of an offer to buy or acquire securities of Champion Iron Limited or any of its subsidiaries or any other person in any jurisdiction or an inducement to enter into investment activity, does not constitute marketing material in connection with any such securities and there is no current offering or soliciting for the sale of securities in any jurisdiction.

This Presentation and the information contained herein may not be reproduced or distributed to others, at any time, in whole or in part, for any purpose, and may not be used for any other purpose, without the prior written consent of Champion Iron Limited, and all recipients agree that they will use this Presentation solely for information purposes. Acceptance of this Presentation by any person constitutes an agreement to be bound by the terms of this disclaimer.

In making any future investment decision, you must rely on your own examination of Champion Iron Limited, including the merits and risks involved. This Presentation should not be construed as financial, legal, tax, accounting, investment or other advice or a recommendation with respect to any potential investment. You should consult your own advisors as needed to make an investment decision and determine whether it is legally permitted to make an investment under applicable legal investment, securities or similar laws or regulations.

This Presentation contains certain forward-looking information and statements within the meaning of applicable securities laws, which includes all statements other than statements of historical facts, including, without limitation, the use of any of the words "expect". "anticipate", "continue", "estimate", "may", "will", "project", "predict", "can", "could", "would", "aim", "should", "believe", "plan", "intend", "forecast", "contemplate", "schedule", "target", "seek to", "try to", "propose to", "future", "objective", "goal", "potential" or variations thereof, and similar expressions, or the negative thereof, that are intended to identify forward-looking information or statements. In particular, but without limiting the foregoing, this Presentation contains forward-looking information and statements pertaining to Champion Iron Limited and management's expectations, including, without limitation, with respect to: the effectiveness of measures implemented to mitigate the risks of COVID-19 and the ability to screen employees and contractors for COVID-19; ongoing participation of the region's vaccination campaign; additional health and safety action plans to minimize injury frequency rate; the optimization of the emergency response program; the Company's strategy and plans in respect of environmental issues; the achievement of sustainability objectives, social matters and governance and the implementation of related initiatives and measures; the steel industry's emissions and measures required to reduce CO2 emissions; the Company's environmental footprint; the Company's products and the ability to service Electric Arc Furnace market; the industry's and the Company's emission reduction potential in the steel making process; the development of new technologies; the Company's access to renewable energy, transportation routes and necessary infrastructure; the recovery rates; the increase of the plant capacity and reliability; the Company's operational improvements; the ability to operate in all seasons and exceed nameplate capacity; the Phase II expansion of the Bloom Lake Mine and its technical parameters, expected construction timeline, capital expenditures, costs, net present value and internal rate of return; the new product test and its impact on securing new customers and expanding product offering; the estimated future operation capacity of the Bloom Lake Mine; the life of mine of the Bloom Lake Mine; the revision of the Kami Project scope and feasibility study; the ability to benefit from premium pricing; operational improvements; tailings management and solutions and related investments; the impact of contracted volume pricing based on previous months and the ability to benefit from lagging price mechanism in future periods; the Lac Lamélée acquisition and the regional prospects for further development; the Company's product research and development program and results; the collaboration on advanced technologies and impact on operations; the impact of the COVID-19 pandemic, notably on the Company's customers; and the Company's growth generally and opportunities. Statements relating to "reserves" or "resources" are deemed to be forward-looking statements, as they involve the implied assessment, based on certain estimates and assumptions, that the reserves and resources described exist in the quantities predicted or estimated and that the reserves can be profitably mined in the future. Actual reserves and resources may be greater or less than the estimates provided herein. In this Presentation, reference is made to the Company's Bloom Lake Iron Mine economic analysis. All information derived therefrom are not estimates or forecasts of metrics and may not actually be achieved. Such information reflects internal projections used by management for the purposes of making capital investment decisions and for internal long range planning and budget preparation. Accordingly, undue reliance should not be placed on such statements or information. In addition, forward-looking statements or information are based on a number of factors, expectations or assumptions of Champion Iron Limited which have been used to develop such statements and information but which may prove to be incorrect. Although Champion Iron Limited believes that the expectations reflected in such forward-looking statements or information are based on reasonable assumptions, undue reliance should not be placed on such statements or information because Champion Iron Limited gives no assurance that such expectations will prove to be accurate or correct as such forward-looking statements involve known and unknown risks, uncertainties and other factors, most of which are beyond the control of the Company, which may cause the Company's actual results, performance or achievements to differ materially from those expressed or implied by such forward-looking statements. In addition to other factors and assumptions which could cause the actual results to differ materially from those expressed or implied in forward-looking statements, assumptions have been made regarding, among other things: general economic, competitive, political and social uncertainties; the general stability of the economic and political environment in which Champion Iron Limited operates: the impact of catastrophes and public health crises, including the impact of COVID-19 on the global economy, the iron ore market and Champion Iron Limited's operations; the timely receipt of any required regulatory and governmental approvals, necessary permitting and timely completion of development and construction activities; the ability of Champion Iron Limited to obtain qualified staff, equipment and services in a timely and cost efficient manner; drilling and other exploration results; the results of feasibility studies; changes in the assumptions used to prepare feasibility studies; project delays; the ability of operators of the projects in which Champion Iron Limited has an interest to operate the field in a safe, efficient and effective manner; the ability of Champion Iron Limited to obtain capital and financing on acceptable terms; general economic, market or business conditions; future commodity prices; future prices of iron one; currency exchange and interest rates; and the regulatory framework regarding taxes and environmental matters in the jurisdictions in which Champion Iron Limited operates; as well as those factors discussed in the section entitled "Risk Factors" of the Company's 2021 Annual Information Form and the risks and uncertainties discussed in the Company's guarterly activities report for the fiscal year ended March 31, 2021 and the management's discussion and analysis for the fiscal year ended March 31, 2021, all of which are available on SEDAR at www.sedar.com, the ASX at www.asx.com.au and the Company's website at www.championiron.com. The forward-looking information and statements included in this Presentation are not guarantees of future performance and should not be unduly relied upon. The forward-looking information and statements contained in this Presentation are given as at the date of this Presentation, and Champion Iron Limited does not assume any obligation to publicly update or revise any of the included forward-looking statements or information, whether as a result of new information, future events or otherwise, except as may be required by applicable regulations or by law. If Champion Iron Limited does update certain forward-looking information or statements, no inference should be drawn that it will make additional updates with respect to those or other forward-looking statements or information. The Company's forward-looking statements are expressly qualified in their entirety by this cautionary statement.

This Presentation includes references to certain non-IFRS financial performance measures such as: total cash cost or C1 cash cost, all-in sustaining costs ("AISC"), average realized selling price, cash operating margin and cash profit margin, earnings before interest, tax, depreciation and amortization ("EBITDA"), EBITDA margin, adjusted net income, adjusted net income attributable to Champion Iron Limited shareholders, adjusted earnings per share ("adjusted EPS"), operating cash flow per share and operating cash flow per share and operating cash flow per share and should not be considered in isolation, or as a substitute of, measures of performance prepared in accordance with IFRS. These measures do not have any standardized meaning prescribed under IFRS and therefore may not be comparable to other issuers.

On June 20, 2019. Champion Iron Limited released the results of the Feasibility Study for the Bloom Lake Phase II expansion project reported in the National Instrument 43-101 — Standards of Disclosure for Mineral Projects ("National Instrument 43-101") technical report entitled "Bloom Lake Mine – Feasibility Study Phase 2" by BBA Inc., Soutex and WSP Canada Inc., having an effective date of June 20, 2019 and filed on August 2, 2019 (the "Phase II Feasibility Study"). Champion Iron Limited is not aware of any new information or data that materially affects the information included in the Phase II Feasibility Study and confirms that all material assumptions and technical parameters underpinning the estimates in the Phase II Feasibility Study continue to apply and have not materially changed. The Phase II Feasibility Study dated August 2, 2019 is available at www.sedar.com, on the ASX at www.sedar.com, on Champion Iron Limited's website at www.sedar.com, on the ASX at www.sedar.com, on the ASX at <a hre

Certain mineral resource, mineral reserve and ore reserve estimates mentioned in this Presentation are strictly historical in nature and are non-compliant with National Instrument 43-101 and the JORC Code (2012 edition) and should therefore not be relied upon. A qualified person or a competent person has not done sufficient work to upgrade or classify the historical estimates as current mineral resources, mineral reserves or ore reserves, as such terms are defined in National Instrument 43-101 and the JORC Code (2012 edition) and Champion Iron Limited is not treating the historical estimates as current mineral resources, mineral reserves or ore reserves in accordance with the National Instrument 43-101 or the JORC Code (2012 edition). See Appendix for more details on historical estimates.

Certain estimates are foreign estimates from an Australian perspective. These reserves and resources are not material mining projects and are for properties adjacent to or near the Corporation's existing mining tenements and therefore the reports on these mineralisations have not been prepared in accordance with the JORC Code (2012 edition) and the ASX Listing Rules.

Mr. Vincent Blanchet, Senior Geologist at Quebec Iron Ore Inc., a wholly-owned subsidiary of the Company (P.Geo.) is a "qualified person" as defined by National Instrument 43-101 and has reviewed and approved the disclosure of the scientific and technical information contained in this Presentation. Mr. Blanchet's review and approved does not include statements as to the Company's knowledge or awareness of new information or data or any material changes to the material assumptions and technical parameters underpinning the Phase II Feasibility Study. Mr. Blanchet is a member of the Ordre des Ingénieurs du Québec.

Certain information contained in this Presentation has been obtained from published sources prepared by third parties and has not been independently verified and no representation or warranty, expressed or implied, is made with respect to, and no undue reliance shall be placed on, the information or opinions contained herein or in any verbal or written communication made in connection with this Presentation.

Reference to P62: Platts TSI IODEX 62% Fe CFR China: P65: Platts IO Fines 65% Fe CFR China.

This Presentation has been authorized for release to the market by the CEO of Champion Iron Limited, David Cataford.

All amounts are in Canadian dollars unless otherwise stated.

CORPORATE OVERVIEW



LARGEST PUBLICLY LISTED PURE-PLAY HIGH-GRADE IRON ORE PRODUCER GLOBALLY



STRATEGIC LOCATION

- → Top Tier Jurisdiction
- → Established production in region since the 50's
- → 2nd largest hub of high-grade exports globally
- → Access to infrastructure, including renewable hydroelectric power



HIGH QUALITY ASSETS

- → Over US\$4 Billion invested
- → 7.4 Mtpa nameplate capacity with ongoing Phase II expansion expected to double production
- → 20-year mine life and high-grade 66.2% Fe with low impurities
- → Substantial reserves and resources in addition to Bloom Lake



PROVEN MANAGEMENT

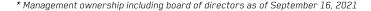
- → Experienced management and highly skilled workforce
- → 10.6% management ownership*



FISCAL YEAR 2021 HIGHLIGHTS

- → Net average realized selling price US\$127.3/t
- → Total Cash cost US\$41.0/t FOB
- → \$1,281.8M Revenue
- → \$819.5M EBITDA





HEALTH & SAFETY, COVID-19 MEASURES



CONTINUOUS MONITORING AND IMPROVEMENT OF HEALTH AND SAFETY PROTOCOLS

- → Overall improvement of health and safety statistics year over year
- → Initiated new simulation programs to optimize emergency response time

QUEBEC IRON ORE + CONTRACTORS FISCAL PERIODS			
	2019	2020	2021
Total Recordable Injury Frequency Rate (TRIFR)	4.78	4.1	2.94
Disability Injury Severity Rate (DISR)	11.2	24.94	19.55



COVID-19 MEASURES

- → Implemented and maintained a rapid testing COVID-19 laboratory at the Bloom Lake mine, using technology approved and certified by Health Canada
- → Ongoing participation in the COVID-19 vaccination campaign in the region with the Côte-Nord Industry Vaccination Center
- Maintained strict measures to adapt operations and conform to, or exceed, the Government's COVID-19 directives



FOCUS ON SUSTAINABILITY



NO OCCURRENCE OF MAJOR ENVIRONMENTAL ISSUES SINCE RECOMMISSIONING THE BLOOM LAKE MINE IN FEBRUARY 2018

- → Recognizing the importance of establishing strong governance for the Environmental Social and Governance ("ESG") aspects of the Company's activities, an ESG board committee was created and chaired by Louise Grondin who brings years of relevant experience. The ESG Committee will support management planning and policy implementation to ensure a sustainable future for the Company
- →Ongoing program revegetating areas affected by operations
- →Initiated voluntary projects to protect the regional biodiversity
- → Completed the 2020 Sustainability Report, now available on the Company's website at www.championiron.com



Louise Grondin









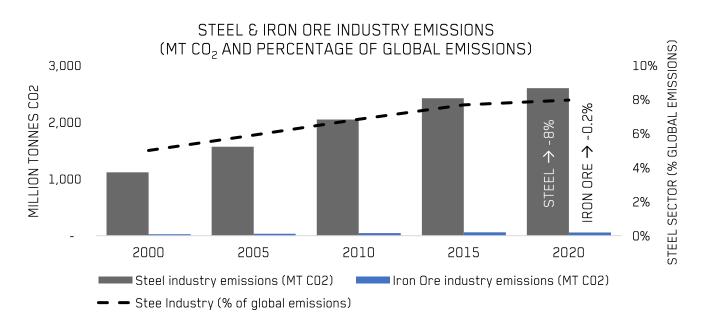


NEED FOR A SOLUTION



THE STEEL INDUSTRY IS ONE OF THE LARGEST SOURCES OF CO2 EMISSIONS GLOBALLY

- → While the iron ore industry represents 0.2% of global emissions, the steel industry has increased its share of global emissions from 5% to 8% in the last 20 years
- → Under the Paris Climate Agreement, to achieve a scenario that limits global average temperature increases to 1.5°C, steel CO₂ emissions need to fall by more than 90% by 2050*
- → The steel industry accounts for 15-18% of China's carbon emissions**
- China pledged to peak emissions by 2030 and reach net zero emissions by 2060**



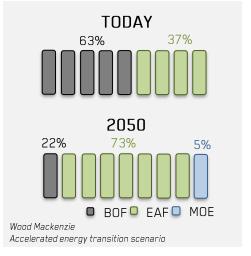
COMMON PATH TO DECARBONIZATION



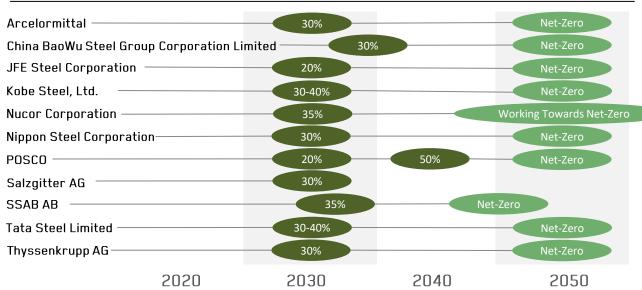
TSX: CIA | ASX: CIA | OTCQX: CIAFF

MANY STEEL PRODUCERS ALREADY SET TARGETS TO REDUCE EMISSIONS

- → The steel industry will need to adapt to limit a global average temperature increase to 1.5°C by implementing measures including*:
 - Improving raw material input quality (including higher Fe content ore)
 - Shifting the steel making route from Blast Furnaces (BF)/Basic Oxygen Furnaces (BOF) to Electric Arc Furnaces (EAFs), resulting in EAF industry market share increased from 37% to 73% by 2050
 - Increasing demand for Direct Reduced Iron (DRI) five-fold due to the increase market share of EAFs



MAJOR STEEL PRODUCERS DECARBONIZATION TARGETS





Source: Champion Iron Limited; Wood Mackenzie data; Company public filings; Champion Iron's emission reduction compared to Bloom Lake's previous owner.

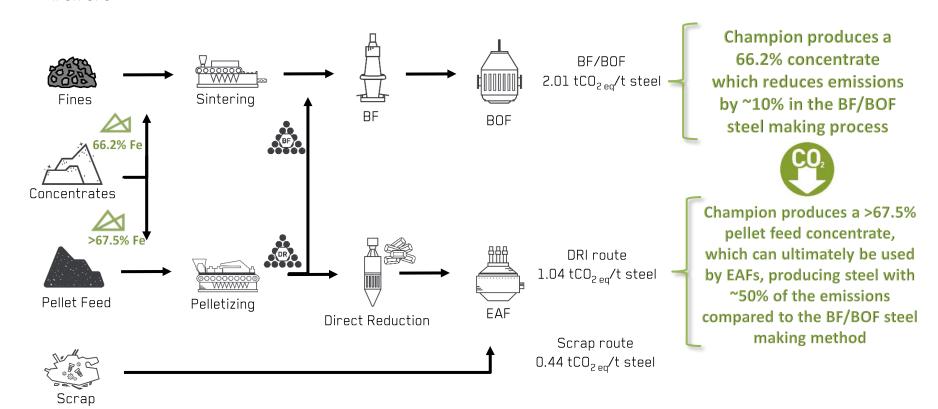
^{*}Wood Mackenzie - Accelerated energy transition scenario

CONTRIBUTING TO REDUCE EMISSIONS



BLOOM LAKE PRODUCES ONE OF THE HIGHEST QUALITY IRON ORE PRODUCTS GLOBALLY WHICH CONTRIBUTES TO REDUCING EMISSIONS IN THE STEEL MAKING PROCESS

- → The Company commercially produces a 66.2% Fe iron ore concentrate and a >67.5% Fe Direct Reduction (DR) quality iron ore concentrate, enabling the Company to participate in the BF/BOF and DRI/EAF steel making processes
- Preliminary results of advanced laboratory testing confirm the ability to produce a >69% Fe DR quality pellet feed iron ore



EMISSION REDUCTIONS



TSX: CIA | ASX: CIA | OTCQX: CIAFF

IN ADDITION TO ITS LEADING POSITION AS A LOW EMISSION PRODUCER, CHAMPION'S PRODUCTS SIGNIFICANTLY REDUCE GLOBAL EMISSIONS



→ At the Phase II expected nameplate capacity of 15Mtpa, Champion's 66.2% Fe iron ore concentrate used in BF/BOF would contribute to reducing emissions by approximately 1,9M tonnes of CO₂ eq/year* when compared to low grade iron ore EAF



→ At the Phase II expected nameplate capacity of 15Mtpa, Champion's >67.5% Fe direct reduction quality iron ore concentrate used in EAFs would contribute to reducing emissions by approximately 9,7M tonnes of CO_{2 eq} /year* when compared to the BF/BOF steel making process

EQUIVALENT TO



EQUIVALENT TO







TESLA, INC.



~500k cars produced /year

COMPARABLE SCALE





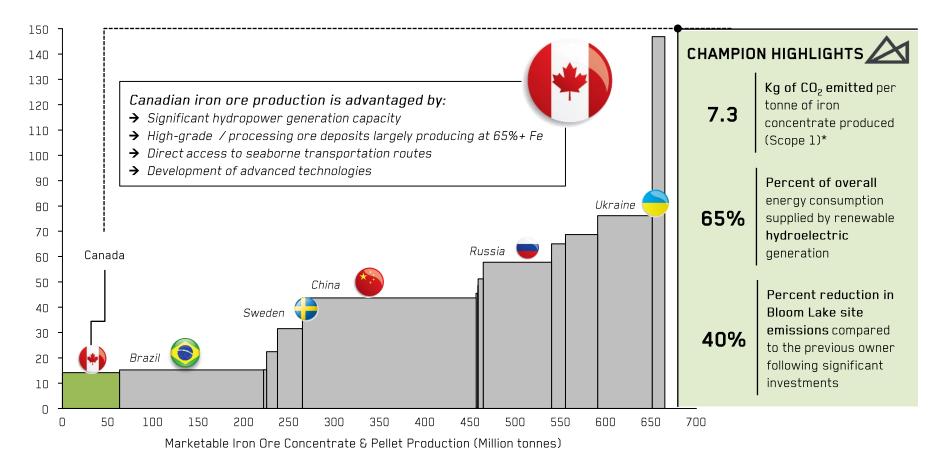
Notes: Assumes 4,600 Kg of CO_{2 eq} per vehicle/year (Source: United States Environmental Protection Agency and Natural Resources Canada). BF/BoF reduction assumes a ratio of 1.5t of iron ore concentrate per tonne of steel produced and a reduction emission of 9.6% for Champion's 66.4% Fe compared to 58% Fe (Based on Wood Mackenzie estimate of 8% reduction for P65 vs. P58). EAF/DRI steel making route assumes 1.47 tonne of pellet feed concentrate per tonne of steel produced.

LOW EMISSION FOOTPRINT



THE LABRADOR TROUGH, INCLUDING CHAMPION'S BLOOM LAKE MINE, HOLDS A LEADING POSITION ON EMISSION INTENSITY COMPARED TO OTHER HIGH-GRADE IRON ORE PRODUCING HUBS

Champion's leading position advantaged by its high-grade product, access to renewable hydropower and significant investments made to reduce emissions at the mine site

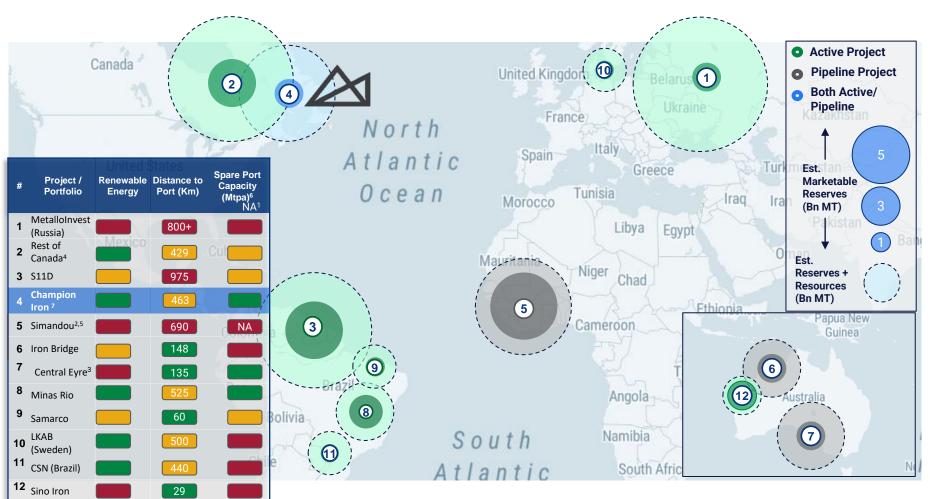


GLOBAL SCALE SOLUTION



TSX: CIA | ASX: CIA | OTCQX: CIAFF

CHAMPION CONTROLS ONE OF THE LARGEST RESERVES AND RESOURCES CAPABLE OF PRODUCING HIGH-GRADE IRON ORE, WITH ACCESS TO RENEWABLE POWER AND AVAILABLE INFRASTRUCTURE



Note: Billion Metric tonne reserves; Resources are estimated on a Measured, Indicated, and Inferred Basis. Global snapshot is not exhaustive, (1) Port capacity estimate could not be reasonably identified, (2) Port not yet constructed, (3) Port not yet constructed, (4) Rest of Canada data is not exhaustive (Mont Wright, Carol Lake, Fire Lake, Baffinland...), (5) Simandou includes Blocks 1-4 (6) Spare port capacity estimated; Green-40+, Yellow-20-39, Red-0-19, (7) Champion Iron reported distance from Bloom Lake to Pointe Noire.

Source: Wood Mackenzie, Corporate Reports, PFS Studies, Public Information (can include estimates).

BLOOM LAKE HISTORY AND RECENT RESULTS



TSX: CIA | ASX: CIA | OTCQX : CIAFF



INVESTMENT HISTORY



TSX: CIA | ASX: CIA | OTCQX: CIAFF

	TIMELINE &
	TOTAL INVESTMENT
•	

20021 - 2011

Consolidated Thompson -US\$1.2b

2011 - 2014

Cleveland Cliffs -US\$3.6B 2016 - TODAY

Champion Iron - Phase I -US\$3.7B MID-2022

Champion Iron
Phase II

KEY DEVELOPMENT

- Completed Phase I
- Initiated Phase II expansion
- Completed port installations and rail access
- Acquired Consolidated Thompson for US\$5B(C\$4.9B)²
- Advanced Phase II expansion plan
- Acquired Bloom Lake from Cleveland Cliffs
- Restarted Phase I operations on time and on budget

Phase II Feasibility Study Highlights

- Completion of second concentrator
- Rail and port upgrades
- Access to state of the art brand new deep sea berth
- Tailing and water management

CAPITAL INVESTMENT

- Capital Capex: ~US\$1.2B
 - Mine and Mill: ~US\$0.6B
 - Rail: ~US\$0.2B
 - Port: ~US\$0.2B
 - Phase II: ~US\$0.2B

- Phase I Capex: ~US\$1.2B
- Phase II Capex: ~US\$1.2B
 - Near-pit crusher
 - 3.45km conveyor system
 - Construction of second concentrator plant
 - Tailings and water management

- Acquisition of Bloom Lake: \$7.1M(C\$9.8M)³
- Mine Restart Capital Spending: \$124M
- Feasibility Study total
 Phase II estimated Capex:
 US\$589.8M⁵
- Work programs already deployed to advance the project
- Expected completion by mid-2022

OPERATING COST PRODUCTION

HISTORY

N/A

Cash Cost: US\$82.1/t

Cash Cost: US\$41.0/t4

Estimated Cash Cost: US\$35.4/t⁵

< 6M tpa

< 6M tpa

8.0M tpa4

15M tpa⁵

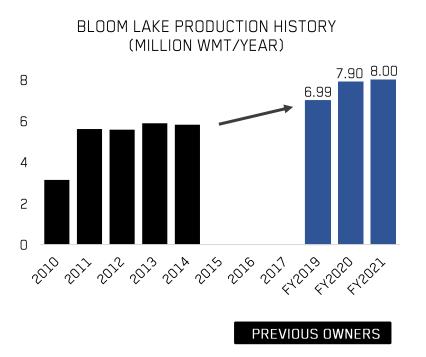
Note: Figures converted at historical USD/CAD exchange rates. Phase II converted with spot USD/CAD exchange rate of 0.747. Based on expiration of option agreement between Consolidated Thompson and Quebec Cartier Mining where the Bloom Lake Property was subsequently returned to Consolidated Thompson. Based on a USD/CAD exchange rate of 1.011 on 11-Jan-2011. Based on a USD/CAD exchange rate of 0.727 on 14-Dec-2015. Based on Champion Iron's FY2021 results. Based on Champion Iron's Phase II feasibility report which includes amounts deployed to date, budgeted capex, remaining capex and contingencies. Excludes rail and port deposits.

BLOOM LAKE TODAY

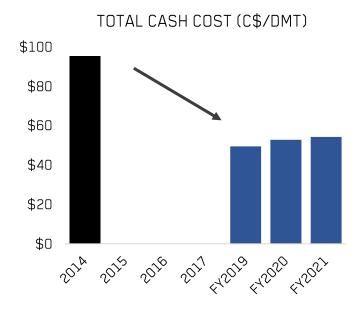


STABLE OPERATIONAL RESULTS FOLLOWING SIGNIFICANT INVESTMENTS MADE SINCE THE RESTART OF BLOOM LAKE IN 2018

→ Achieved highest annual production on record



→ Structural changes implemented resulting on significant cost reduction



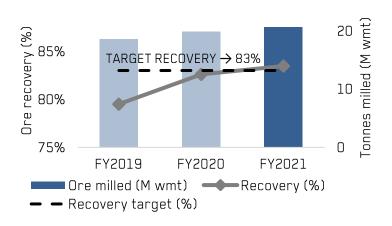
CHAMPION IRON △

OPERATIONAL HIGHLIGHTS



- Consistent operational results since 2018 commissioning (excluding COVID-19 temporary ramp-down)
- → Set annual Bloom Lake production record of 8.0M wmt in FY2021 and reported robust operational results in Q1/FY2022
- → Proven ability to operate in all seasons and exceed nameplate capacity of 7.4M tpa
- → Achieved and maintained recovery rate near target of 83%
- → 575.7k wmt of DR quality iron ore concentrate at 67.7% Fe produced and shipped in FY2021

ORE RECOVERY (%) & TONNES MILLED (M WMT)



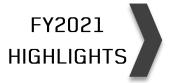
FISCAL PERIODS	FY2019	FY2020	FY2021	Q1/FY202
Iron ore concentrate produced (M wmt)	6.99	7.90	8.00	1.94
Iron ore concentrate sold (M dmt)	7.13	7.58	7.68	1.97
Waste mined and hauled (M wmt)	13.68	13.74	15.48	4.70
Ore mined and hauled (M wmt)	19.71	20.82	21.57	5.64
Strip ratio	0.69	0.66	0.72	0.83
Head grade Fe (%)	31.50	32.10	30.66	29.57
Fe recovery (%)	79.50	82.60	83.47	82.89
Product Fe (%)	66.40	66.40	66.38	66.32



Source: Champion Iron Limited

FINANCIAL RESULTS



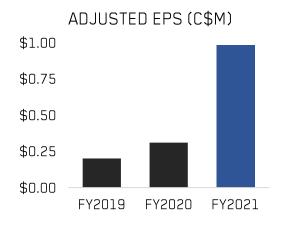


\$819.5M EBITDA\$470.7M Adjusted net income\$623.5M Net cash flow from operations

- → Reported several financial quarterly record results in Q1/FY2022
- → Bloom Lake not encumbered by streams or royalties

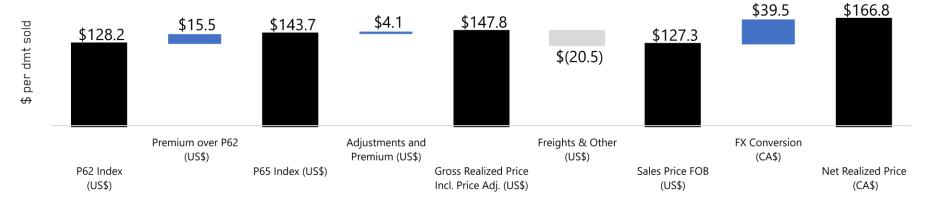
FINANCIAL RESULTS (\$ MILLION)	FY2019	FY2020	FY2021	Q1/FY022
Revenues	655.1	785.1	1281.8	545.4
EBITDA	276.6	347.4	819.5	405.7
Operating income	263.6	326.6	774.1	400.0
Net income	147.6	121.1	464.4	224.3
Adjusted net income	147.6	172.7	470.7	225.1
Net cash flow (used) from operations	176.7	309.6	623.5	-12.6
Earnings per share - basic	0.20	0.20	0.97	0.44
Adjusted earnings per share - basic	0.20	0.32	0.98	0.44
Gross average realized selling price (\$/dmt)	120.6	142.5	182.3	279.7
Net average realized selling price (\$/dmt)	91.9	103.6	166.8	276.2
Total cash cost (\$/dmt)	49.4	52.7	54.2	60.1
All-in sustaining cost (\$/dmt)	55.8	62.7	62.8	72.6
Cash operating margin (\$/dmt)	36.1	40.9	104.0	203.6
Cash operating margin (%)	39.3%	39.5%	62.4%	73.7%





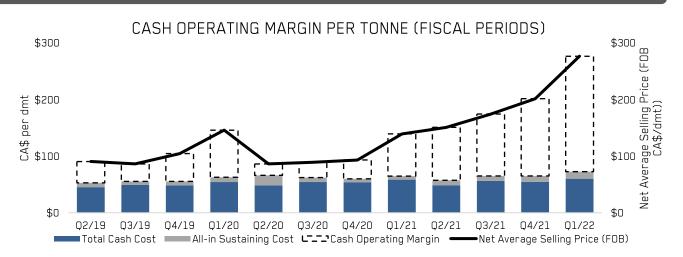
PREMIUM REALIZED PRICE (FY2021)

- → FY2021 gross realized price, including provisional price adjustments, of US\$147.8/t, which is above the P65 high-grade index average of US\$143.7/t
- → Q1/FY2022 gross average realized sale price of US\$228.3/t



CONVERTING TO STRONG CASH OPERATING MARGIN

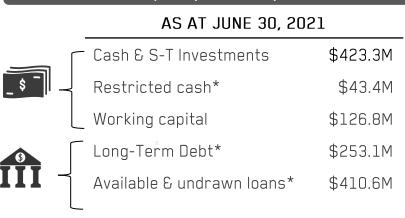
- → Ability to manage operating costs and benefit from higher iron ore prices
- Increased cash operating margin for seven consecutive quarters



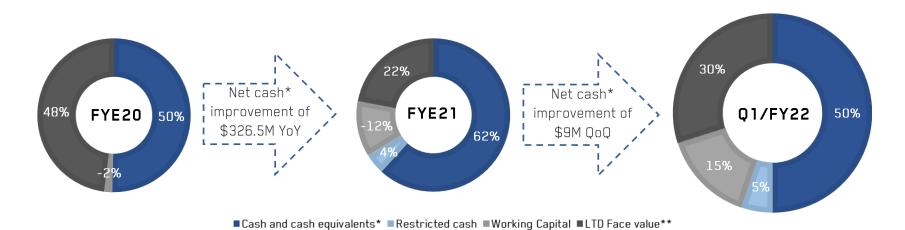
STRONG FINANCIAL POSITION



Liquidity Summary



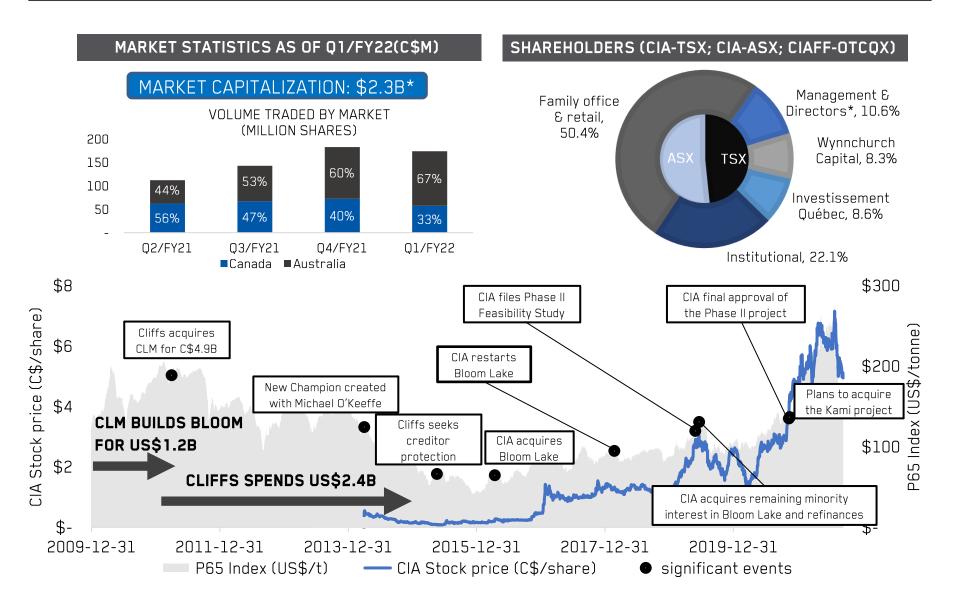




^{*}Note: Restricted cash for potential cost overruns on Phase II as a condition of the senior debt facility; Long-term debt face value includes US\$180M in term loan at Constent FX; As at Q1/FY2022, the Senior debt including US\$170M Term Loan and US\$50M available Revolving Facility, master lease agreement with Caterpillar Financial services Limted of US\$75M and \$45M undrawn loan from FTQ; Net cash including cash & short-term investments and restricted cash.



TSX: CIA | ASX: CIA | OTCQX: CIAFF







TSX: CIA | ASX: CIA | OTCQX: CIAFF

PROJECT PIPELINE









STUDY STAGE

DEVELOPMENT

PHASE I 7.4 MTPA BLOOM LAKE PHASE II 15 MTPA* KAMI PROJECT 7.8 MTPA*

FIRE LAKE NORTH
9.3 MTPA*

CONSOLIDATED FIRE LAKE

MOIRÉ LAKE

QUINTO

LAC LAMÊLÉE

HARVEY TUTTLE

O'KEEFE PURDY

POWDERHORN

PRODUCT PIPELINE

COMMERCIAL PRODUCTS



66.2% Fe

HIGH-GRADE IRON ORE CONCENTRATE

>67.5% Fe

DIRECT REDUCTION
QUALITY CONCENTRATE

DEVELOPMENT



DIRECT REDUCTION
QUALITY PELLET FEED

RESEARCH



COLD PELLETIZING
TECHNOLOGIES

^{*} Note: Bloom Lake Phase II nameplate capacity of 15 Mtpa is combined Phase I & II; Fire Lake Pre-Feasibility Study; Alderon Kami Feasibility Study. See disclosure section for information on historical estimates.

LABRADOR TROUGH - A WORLD-CLASS OPPORTUNITY



TSX: CIA | ASX: CIA | OTCQX: CIAFF

Value Proposition Summary

- → Access to railway
- → Newly built deep-water port
- Access to skilled labour
- → Low-cost electricity @ \$0.045/KWh

→ Bloom Lake:

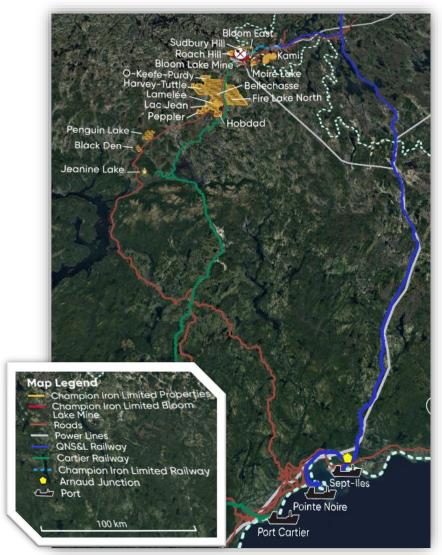


- Expected Phase II nameplate capacity of 15Mtpa with a 20-years mine life
- 894 MT of Measured and Indicated resources**

→ Regional opportunity:



- 7 iron rich properties within 60 kilometres of the Bloom Lake Mine
- 2.8 BT of historical Measured and Indicated resources and 5.2 BT of historical inferred resources within 60km of Bloom Lake***



Notes: *The historical mineral resources and reserves are historical estimates and should not be relied upon. A qualified person has not done sufficient work to upgrade or classify the historical estimates as current mineral resources or mineral reserves and Champion Iron is not treating the historical estimates as current mineral resources or mineral reserves.

^{**} Bloom Lake Phase II resources are based on the Phase II Feasibility Study. Bloom Lake Phase II mineral resources include Bloom Lake Phase I mineral resources as of the effective date of the mineral resource estimate reported in the Phase II Feasibility Study. Bloom Lake mineral resources include Bloom Lake mineral reserves. See disclosure page for statement regarding Phase II Feasibility Study.

^{***} See Appendix for additional details

^{*****} Certain reserves and resources mentioned are foreign estimates from an Australian perspective.

BLOOM LAKE PHASE II PROJECTS



TSX: CIA | ASX: CIA | OTCQX: CIAFF

PROJECT ADVANCING AS PLANNED WITH STRONG ECONOMICS ON CONSERVATIVE ASSUMPTIONS

- → Expected to double capacity from 7.4 Mtpa to 15 Mtpa
- → 20-year mine life
- → Takes advantage of US\$1.2B already invested and infrastructure already in place
- → Phase II NPV8% of \$956M and 33.4% IRR after-tax
- → Combined Phase I & II NPV8% of \$3.76B pre-tax and \$2.38B after-tax
- → Economics based on conservative P65 life of mine iron ore price of US\$83.9/t or a discount of ~36% to the P65 index when the results of the Feasibility Study were released on June 20, 2019
- → Expected reduction in Bloom Lake's operating costs per tonne with economies of scale



CAPEX PRE-PRODUCTION

	(C\$M)	(US\$M)
General	28.2	21.4
Mine - Phase II	37.6	28.5
Crusher and stockpile	24.3	18.4
Concentrator	165.0	125.0
Tailings and water management	50.2	38.0
Services	30.5	23.1
Rail and port	73.4	55.6
Owner's costs	105.1	79.6
Contingency (15%)	75.5	57.2
TOTAL	589.8	446.8



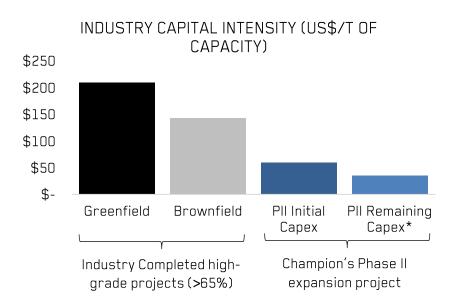
PHASE II - ADVANCED PROJECT



TSX: CIA | ASX: CIA | OTCQX: CIAFF

APPROVED AND FULLY FINANCED PROJECT SCHEDULED FOR COMPLETION BY MID-2022*

→ Cumulative work programs of \$263.6M as of June 30, 2021*



PHASE II - CAPEX (C\$M)
AS OF JUNE 30, 2021

DEPLOYED BY CHAMPION TO DATE*
\$263.6

ESTIMATED REMAINING CAPEX (INCLUDING CONTINGENCIES*)
\$326.2











Notes: *The Company expects to be fully financed to complete the Phase II project with the increased Credit Faciliity to US\$400M, cash on hand and cash flow from operations. Previous owner estimated CAPEX US\$1.2B based on 1.24 C\$ exchange rate; Estimated capex based on Phase II Feasibility Study released on June 20, 2019, Cumulative work programs to date of \$263.6M excluding \$25M in deposits; Contingencies of \$75.5M and CAPEX is pre-deposits of \$44.0M.

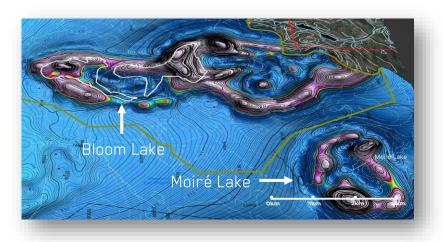
Source: Champion Iron Limited, Wood Mackenzie data;

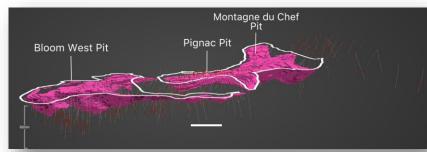
BLOOM LAKE AREA OPPORTUNITIES



ADDITIONAL OPPORTUNITIES IN IMMEDIATE VICINITY OF THE BLOOM LAKE MINE

- → Significant historical drilling highlights iron ore outside of current reserves at Bloom Lake*
- → Several magnetic anomalies outside of Bloom Lake current reserves*







→ Moiré Lake to the South East of Bloom Lake has historical indicated resources of 163.9M tonnes and historical inferred resources of 416.9M tonnes**

Notes

^{*}Figures are geological interpretations and should not be perceived as an indication of quality or quantity of resources. As such, the figures should not be interpreted as potential resources outside of the reserves outline.

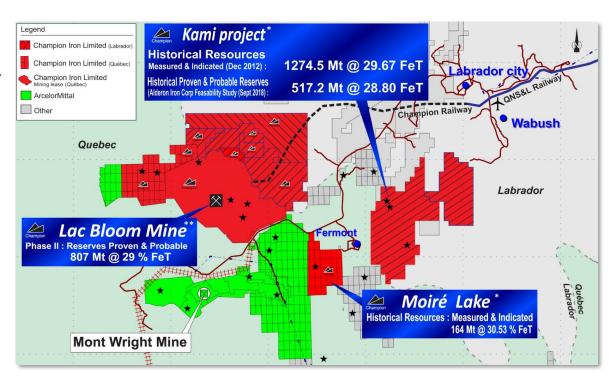
^{**} The historical mineral resources and reserves are historical estimates and should not be relied upon. A qualified person has not done sufficient work to upgrade or classify the historical estimates as current mineral resources or mineral reserves and Champion Iron is not treating the historical estimates as current mineral resources or mineral reserves. See Appendix note 2 for Moiré Lake. The historical mineral resources mentioned are foreign estimates from an Australian perspective. See slide 46 "Company Projects - Mineral Resources & Reserves" for additional details

KAMI PROJECT



ON APRIL 1, 2021, CHAMPION COMPLETED THE ACQUISITION OF THE KAMI PROJECT, A HIGH-GRADE IRON ORE PROJECT NEAR AVAILABLE INFRASTRUCTURE, STRATEGICALLY LOCATED ONLY A FEW KILOMETRES SOUTH EAST OF BLOOM LAKE

- → Work has been initiated to revise the project scope and to advance work towards an updated feasibility study
- → Previous owner disclosed historical resources estimated at 1,274.5 Mt of measured and indicated resources where:
 - → 536.9 Mt measured, and
 - → 737.6 Mt indicated, and
 - → 517.2 Mt probable reserves of (392.7 Mt proven and 124.5 Mt probable)*



Notes:

^{*} The historical mineral resources and reserves are historical estimates and should not be relied upon. A qualified person has not done sufficient work to upgrade or classify the historical estimates as current mineral resources or mineral reserves and Champion Iron is not treating the historical estimates as current mineral resources or mineral reserves. See Appendix note 1 for Kami Project and Appendix note 2 for Moiré Lake.

^{**} Bloom Lake Phase II proven and probable reserves are based on the Phase II Feasibility Study. Bloom Lake Phase II mineral reserves include Bloom Lake Phase I mineral reserves as of the effective date of the mineral reserve estimate reported in the Phase II Feasibility Study. See disclaimer page for statement regarding Phase II Feasibility Study.

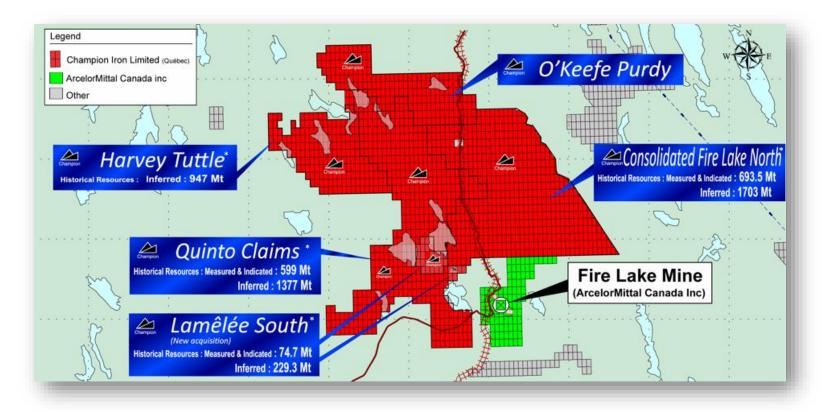
^{***} Certain reserves and resources mentioned are foreign estimates from an Australian perspective. See Appendix for additional details.

POSITIONING FOR THE FUTURE



GLOBAL SCALE OPPORTUNITY FOR HIGH-GRADE IRON ORE DEVELOPMENT

- → Directly south and within 60 kilometres of the Bloom Lake mine, Champion controls a hub of 5 iron rich properties, including Consolidated Fire Lake North, Lac Lamêlée, Quinto claims, Harvey Tuttle and O'Keefe Purdy
- Substantial growth opportunity with 1.36 BT of historical Measured and Indicated resources and 4.25 BT of historical inferred resources



Notes:

^{*} The historical mineral resources are historical estimates and should not be relied upon. A qualified person or competent person has not done sufficient work to upgrade or classify the historical estimates as current mineral resources, mineral reserves or ore reserves and Champion Iron Limited is not treating the historical estimates as current mineral resources, mineral reserves or ore reserves. See Appendix note 3 for Lac Lamêlée / Lamêlée South, Appendix note 4 for Consolidated Fire Lake, Appendix note 5 for Quinto Claims and Appendix note 6 for Harvey Tuttle. Certain resources mentioned are foreign estimates from an Australian perspective. See Appendix for additional details.

STEEL INDUSTRY GOING GREEN



TSX: CIA | ASX: CIA | OTCQX: CIAFF

DR PELLET FEED IS IN RISING DEMAND TO DECARBONIZE STEEL PRODUCTION

Current Offering: High Grade Concentrate



- → A 66.2% Fe concentrate that trades at a premium relative to the quoted CFR China 62% Fe on the back of higher Fe content and low impurities
- → High-grade key exporters: Brazil, Canada, Ukraine, Sweden, Russia and South Africa

Fe Content	66.2%
SiO ₂ + Al ₂ O ₆	4.7%

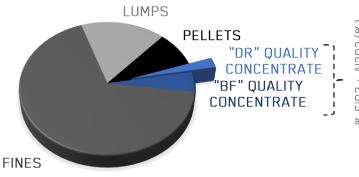
Moving Towards: Direct Reduction ("DR") Grade Concentrate

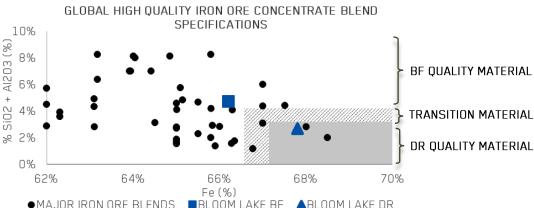


- → Produced and shipped 575,700 wmt of DR quality iron ore concentrate in FY2021
- → New DR product allows Champion to service Electric Arc Furnaces in addition to Blast Burnaces
- → Quebec is a strong alternative for customers as a stable operating jurisdiction vs. current key exporters: Brazil, Peru, Russia, Sweden and Venezuela

Fe Content	>67.5%
$SiO_2 + Al_2O_6$	<3.00%

GLOBAL IRON ORE SEABORN MARKET (2020)





CONTINUOUS PRODUCT IMPROVEMENT



TSX: CIA | ASX: CIA | OTCQX: CIAFF

INITIATED A RESEARCH & DEVELOPMENT PROGRAM TO SUPPORT THE STEELMAKING TRANSITION FROM BF TO DR-EAF

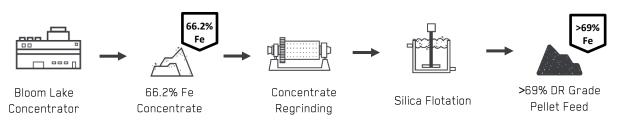
- → Ongoing laboratory testing and development of Cold Pelletizing Technologies, following a financing contribution with a European based company
- → Product could allow the Company to further engage with Direct Reduction (DR) and Electric Arc Furnaces (DRI-EAF) and Blast Furnace and Basic Oxygen Furnace (BF-BOF) customers
- → Promising results demonstrated a more than 95% reduction in emissions related to agglomeration



COLD BONDED PELLETS



- → Ongoing advanced laboratory testing to produce a >69% Fe iron ore concentre
- → Preliminary results indicate an ability to upgrade the Bloom Lake Concentrate using mild regrinding and a silica flotation stage
- → Product would further allow the Company to further engage with DRI-EAF based iron and steel producers



ADVANCED TECHNOLOGIES



IMPLEMENTING ADVANCED SOLUTIONS TO MAXIMIZE EFFICIENCIES

→ Announced a collaborative relationship with Caterpillar and Toromont Cat to develop, test and implement a suite of advanced technologies on Cat equipment at Bloom Lake using proprietary artificial intelligence and analytics based solutions











Collaborative relationship includes:

→ Implementing a remote-controlled, semi and fully autonomous Cat electric drilling fleet aimed at optimizing Bloom Lake's operational productivity and reduce energy consumption



→ Deploy a Drill-to-Mill strategy to enable better decision-making across the entire mining process, with the potential to reduce site operational variability, predictability and productivity, and contribute to lower costs, waste and energy use

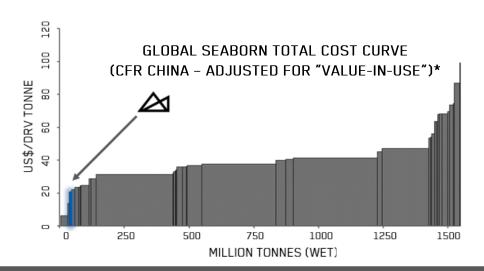






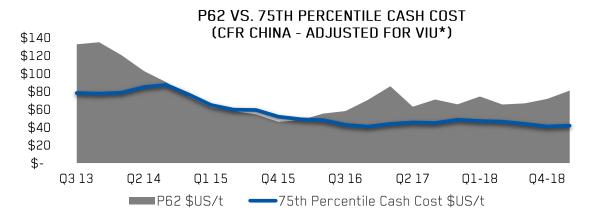
PROVEN COST STRUCTURE...

- → Benefiting from premium pricing, Champion currently ranks as a cost leader within the industry (62% Fe equivalent)
- Product quality premium offsets freight differential when compared to Australian operators
- → Major producers act as price setters as top four producers control over 70% of global seaborne supply



...POSITIONED FOR PROFITABILITY

- → Iron ore has been traded on spot basis since 2008
- → Producers within 75th percentile of the cost curve have remained profitable during the biggest downturn in 2015

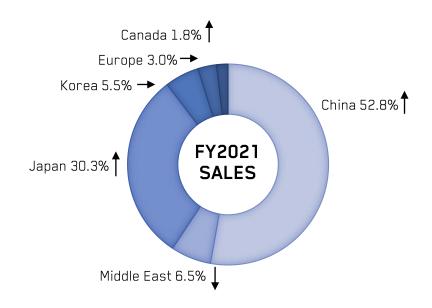


DIVERSIFIED CUSTOMER BASE

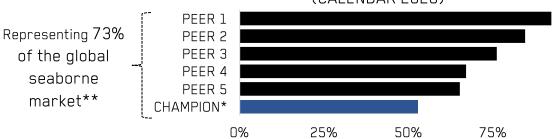


- → Procured 3 new customers in 2021 fiscal year and engaged 26 different customers since commissioning of Bloom Lake in February 2018
- → Diversified global sales mix unaffected despite the impact of the COVID-19 pandemic on global trade dynamic
- Product quality enables the Company to engage customers with elevated emission and quality standards ex-China
- Products sold by Sojitz and Glencore on an agency basis, providing access to a larger customer base, reduced execution risk and access to preferential freight





IRON ORE PRODUCERS SALES TO CHINA (CALENDAR 2020)

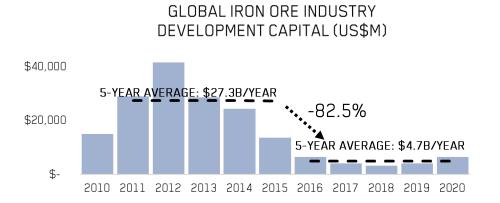


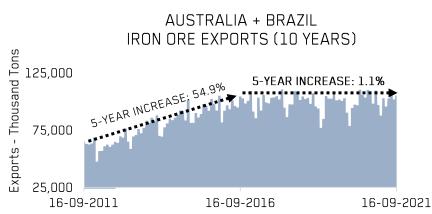
GROWING INDUSTRY LACK OF INVESTMENTS



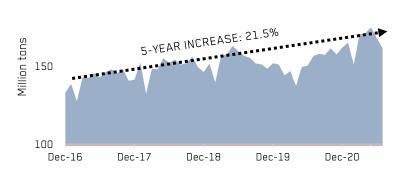
STEEL OUTPUT IS RISING FASTER THAN IRON ORE SUPPLY IN MAJOR HUBS

→ Lack of development capital over the last 5-years, resulting in limited iron ore export growth from major hubs







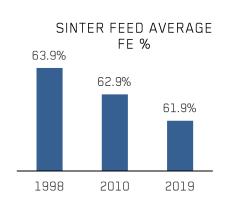


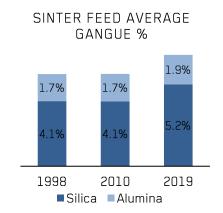
- → Global steel output continues to rise, including a recent output increase in major steel producing hubs ex-China
- Iron ore projects lead time averages 5-14 years depending on project stage
- → Industry majors focus on return of capital to investors and/or a revised focus on other commodities

INDUSTRY DECLINE IN QUALITY

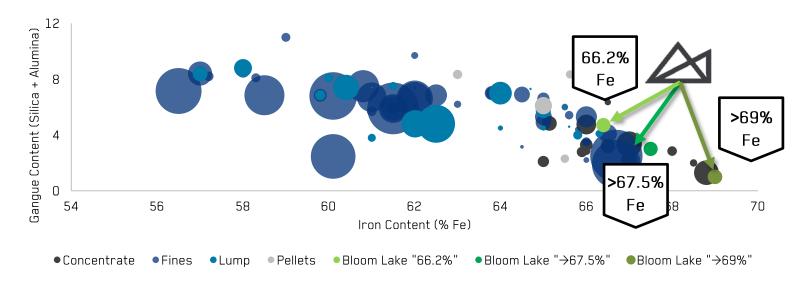


- Industry average grade has gradually declined over the last three decades while contaminants have increased
- Rising contaminant issues in major iron ore export hubs globally, resulting in larger discounts to P62 index
- → Bloom Lake's high purity ore has not been subject to contaminant penalties





→ Bloom Lake's commercial and advanced laboratory test products rank amongst the highest purity in the world





ENVIRONMENTALLY FOCUSED

- → No occurrence of a major environmental issue to date
- → Implemented new initiatives that resulted in over 12 million litres (ML/yr) of fuel reduction, representing 33,000 t/yr of greenhouse gas reduction
- → 95% of all water consumption sourced from reused and recycled mine site water
- → 65% of energy consumption originates from renewable energy
- → Québec Iron Ore voluntarily adheres to the cap-and-trade system
- → Conducted trials with new blasting compound to reduce Nitrogen Oxide (NOx) emissions
- → Revegetation plan now covers 72 hectares





EXPERIENCED TEAM

MANAGEMENT TEAM



Michael O'Keeffe Executive Chairman



David CatafordCEO and Director



Natacha Garoute



Alexandre Belleau COO



Steve Boucratie Senior Vice-President, General Counsel and Corporate Secretary



Michael Marcotte, Senior Vice-President, Corporate Development and Capital Markets



Angela Kourouklis Senior Vice-President Human Resources

- Former Executive Chairman of Riversdale Mining Limited (2004-2011) where Mr. O'Keeffe led the development of Riversdale Mining from a junior until it was acquired by Rio Tinto for A\$4 billion
- Prior to joining Riversdale, Mr. O'Keeffe was a Managing Director with Glencore Australia Limited (1995-2004) and was responsible for Glencore's Australian trading acquisitions. Previously, held a series of senior operating positions with MIM Holdings (Mt. Isa)
- Prior to joining Champion in 2014, Mr. Cataford held several management positions within Cliffs Natural Resources Inc., including key positions in their main iron ore deposit at Bloom Lake Mine in Fermont, Quebec. At Bloom Lake, Mr. Cataford played an important role in the management team including phase I expansion of the plant. His experience in iron ore mining includes mineral characterization projects at Bloom Lake and for ArcelorMittal at Mont Wright, as well as adapting the recovery circuit to meet new customer demands. Mr. Cataford was president and cofounder of the North Shore and Labrador Mineral Processing Society.
- Has more than 20 years of finance experience as a CPA with a strong focus on mining and public corporations, with extensive international exposure
- Solid background in public company reporting and corporate finance expertise optimizing tax structures and financing development and production stages companies through project debt and equity financing
- Strong experience including CFO of Roxgold, senior finance positions at SEMAFO Inc., Canadian Railway, MDD and PWC
- Joined Champion Iron in 2016 and most recently held the title of General Manager of Project and Innovation, leading the Company's efforts in connection with the mine's proposed Phase II expansion project. Alexandre led the successful Phase I restart of Bloom Lake
- Executive member of the Quebec Mining Association
- Joined Champion Iron in May 2019 as Vice-President, General Counsel and Corporate Secretary
- Has more than 15 years of legal and transaction experience
- Previously served as Director, Legal Affairs and Assistant Corporate Secretary for Osisko Gold Royalties Ltd. and was a Partner at Fasken Martineau Dumoulin LLP
- Nearly 20 years of broad experience in capital markets and most recently held the role of Vice-President, Investor Relations at Champion.
- Prior to joining Champion in 2018, Mr. Marcotte held various roles at Macquarie Capital Markets Canada ("Macquarie") where he spent nearly 15 years. In addition to his tenure at Macquarie, Mr. Marcotte also worked in asset management, focusing on equity research for resource equities.
- Mr. Marcotte is a Chartered Financial Analyst and holds a Bachelor of Commerce from Concordia University.
- More than 20 years of relevant experience in human resources management.
- Prior to joining Champion, served as Vice-President, Human Capital Management, for La Presse and before held the position of Director of HR at Bridgestone Canada.
- Mrs. Kourouklis holds a Bachelor of Industrial Relations, a Master of Business Administration from Université de Québec à Montréal, and an Executive Master of Business Administration from University of Paris-Dauphine.

BOARD MEMBERS

TSX: CIA | ASX: CIA | OTCQX: CIAFF

NON EXECUTIVE DIRECTORS



Andrew J. Love, B.Comm, MAICD Lead Director





Cormier
Director



Jyothish George Director



Louise Grondin Director



Gary Lawler, BA, LLB, LLM Director



Wayne Wouters
(The
Honourable),
PC Director

- Mr. Love was appointed as a Non-Executive Director on April 9, 2014. He has more than 35 years of experience in corporate recovery and reconstruction in Australia. He was initially a member and then on retirement a senior partner of Australian accounting firm Ferrier Hodgson in the period 1976 to 2008. He then acted as a consultant to the firm until 2019. He has advised major local and overseas companies and financial institutions in a broad variety of restructuring and formal insolvency assignments and specialized in the resources industry. Mr. Love has been an independent director of a number of listed companies over a 30- year period in the resources, financial services and property industries. This has involved corporate experience in Asia, Africa, Canada, the United Kingdom and the United States. Mr. Love's previous board positions have included Chairman of ROC Oil Ltd., Deputy Chairman of Riversdale Mining Limited, Director of Charter Hall Office Trust, Chairman of Museum of Contemporary Art, Chairman of Gateway Lifestyle Operations Ltd. and Director of Scottish Pacific Group Ltd.
- Ms. Cormier is a senior-level executive with experience in management, including financial management, corporate finance, turnaround and strategic advisory situations and human resources. She has a strong capital markets background, with significant experience in public companies listed in the United States and Canada. Ms. Cormier has been Operating Partner at Wynnchurch Capital Canada, Ltd. since 2014. Ms. Cormier spent 13 years in senior management and as Chief Financial Officer of a large North American forest products company, and eight years in various senior management positions at Alcan Aluminum Limited (Rio Tinto). Ms. Cormier articled with Ernst & Young. She serves on the Board of Directors of Cascades Inc. and Uni-Select Inc.
- Mr. George is currently Head of Marketing (copper & zinc metal) at Glencore. He serves as Vice Chairman of the Board of Directors of the El Aouj Mining Company SA in Mauritania and a member of the Board of Directors of Jumelles Limited, the holding company of the Zanaga iron ore mine in the Republic of Congo. Immediately prior to his current role, Mr. George served as the Chief Risk Officer of Glencore. He earlier held a number of roles at Glencore's head office in Baar, Switzerland from 2009 onwards focused on iron ore, nickel and ferroalloys physical and derivatives trading, and has been involved with iron ore marketing since its inception at Glencore. Mr. George joined Glencore in 2006 in London. He was previously a Principal at Admiral Capital Management in Greenwich, Connecticut, a Vice President in equity derivatives trading at Morgan Stanley in New York, and started his career at Wachovia Securities in New York as a Vice President in convertible bonds trading. Mr. George received a Bachelor's in Technology from IIT Madras, India and a PhD in Mechanical Engineering from Cornell University.
- Ms. Grondin has been, since January 2021, working as an independent consultant after retiring from Agnico Eagle Mines Ltd. ("Agnico Eagle"), a Canadian-based international gold producer. Over her almost twenty years with Agnico Eagle, she held various leadership positions as Senior Vice President, People and Culture, Senior Vice President Environment, Sustainable Development and People, Regional Director Environment and Environmental Superintendent. Prior to working with Agnico Eagle, Ms. Grondin was Director of Environment, Human Resources and Safety for Billiton Canada Ltd. As a professional engineer, Ms Grondin is a member of the Ordre des Ingénieurs du Québec, the Professional Engineers of Ontario and is a fellow of the Canadian Academy of Engineering.
- Mr. Lawler was appointed as a Non-Executive Director on April 9, 2014. He is a leading Australian corporate lawyer who has specialized as a mergers and acquisitions lawyer for over 40 years. Mr. Lawler has been a partner of a number of leading Australian law firms and is currently a Senior Advisor at Ashurst Australia. Mr. Lawler is also the Chairman of Mont Royal Resources Limited. Mr. Lawler has previously held board positions with Dominion Mining Limited, Riversdale Mining Limited, Riversdale Resources Limited and Cartier Iron Corporation and brings a wealth of experience to the Board.
- The Honourable Wayne G. Wouters is a Strategic and Policy Advisor with McCarthy Tétrault LLP. Before joining the private sector, Mr. Wouters had a long and illustrious career in the Public Service of Canada. His last assignment was the Clerk of the Privy Council, Secretary to the Cabinet, and Head of the Public Service. Appointed by Prime Minister Harper, Mr. Wouters served from July 1, 2009 until October 3, 2014, at which time he retired from the Public Service of Canada. Prior to this, Mr. Wouters was a Deputy Minister in several departments, including the Deputy Minister of Human Resources and Skills Development Canada and Secretary of the Treasury Board. In 2014, Mr. Wouters was inducted as a Member of the Privy Council by the Prime Minister and in 2017, he was made an Officer of the Order of Canada.

INFRASTRUCTURE AND LOGISTICS

TSX: CIA | ASX: CIA | OTCQX: CIAFF

Mining 3 Concentrating 4 Rail **5** Port 2 Crushing **Asset Snapshot** Typical blast and shovel Crushed in near-pit Upgrading the ~30% Fe Transported by rail from > Agreement with mining operations crusher and conveyed to 66% Fe loading station at Bloom Government of Quebec 3.45km to the processing > Lake to Port of Pointefor unloading and Trucked to near-pit crusher Grinding, screening, Noire Sept-Îles facility stocking area and service gravity circuit and 3 distinct mining areas agreement with Port of magnetic recovery Rail agreement with Sept-Îles for ship loading **Ouebec North Shore and** Description / Labrador Railway Access to state of the art Commentary Company (QNS&L) brand new deep sea berth → Cost is variable → One of North America's based on wet largest ore-handling tonnage ports with year round access "On-site" privately 10 CAT Trucks 3.45km conveyor system → Arnaud rail 2 concentrators owned 32km railway 3 Shovels 2 fully operational Phase I concentrator Rotary car dumper linking Bloom Lake Mine crushers with spare is operational Stacker / Reclaimer 3 Loaders site to QNS&L **Key Equipment** capacity Phase II 36km of government 3 Drills 835 specialized iron ore concentrator is owned railway rail cars approximately 70% complete **Current Phase I and** → Phase I capacity: 7.4 Mtpa → Phase I capacity: 7.4 Mtpa → Phase I capacity: 7.4 Mtpa Potential Phase II → Available excess capacity → Multi-user Port with total → Phase II capacity: 7.6Mtpa → Phase II capacity: 7.6Mtpa → Phase II capacity: 7.6Mtpa **Annual Throughput** at QNS&L capacity of 50M tpa → Total Capacity: 15Mtpa → Total Capacity: 15Mtpa → Total Capacity: 15Mtpa Capacity

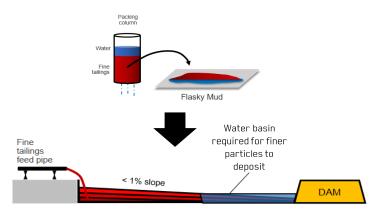
TAILINGS MANAGEMENT



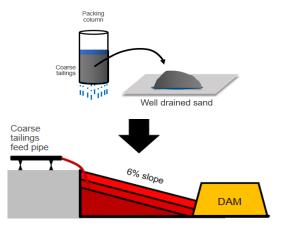
CHAMPION'S TAILINGS MANAGEMENT IS ADOPTING A CONSERVATIVE APPROACH

- → Fine and coarse tailings separation representing 12% & 88%, respectively
- → 10:1 slope for upstream dam construction vs. industry standard of 6:1
- → Fines managed with center line dam systems
- → Real time monitoring consoles + robust daily inspections and annual audits
- → Low seismic area reduces the risk of a potential event as tailings rest on the Canadian Shield, an old and stable bedrock foundation





Fine tailings storage area Centerline/Downstream



Coarse tailings storage area

PHASE II - FEASIBILITY STUDY



COMBINED PHASE I & II (JUNE 2019)

SUMMARY O	F ECONOMIC PARAMETERS AND FEASIBILITY RESULTS – PHASE I & II (COMBINED)	
	Reserve (Mt)	807.0
	Processed Tonnage (Mtpa)	41.6
	Average Stripping Ratio (waste:ore)	0.88
Mining Donomators	Average Fe Feed Grade (% Fe)	29.0
Mining Parameters	Average Fe Processing Recovery (%)	82.4%
	Average Mining Dilution (%)	1.2%
	Average Recovered Concentrate (Mtpa)	15
	Mine Life (years)	20 years
	Initial CAPEX, pre-production (C\$M)	589.8
	Initial CAPEX, total including deposits (C\$M)	633.8
Cook Donomokoo	LOM Sustaining CAPEX (C\$M)	1,220
Cost Parameters	LOM FOB Sept-Îles Production Costs (C\$/t dry concentrate)	46.6
	LOM OPEX FOB Sept-Îles, all-in sustaining (C\$/t dry concentrate)	52.3
	LOM freight cost (US\$/t dry concentrate)	21.54
D	Gross Revenue (C\$M)	32,281
Revenue Parameters	Net Cash Flow After Taxes (C\$M)	5,186
Iron Ore Price Parameters	LOM Avg Iron Price at 66.2%Fe CFR China (US\$/t)	84.1
	Average Exchange Rate	0.76 US\$/C\$
	NPV - 8% (after-tax) (C\$M)	2,384
Valuation Parameters	IRR (after-tax)	33.4%
	Payback (after-tax) (years)	2.4

^{*}Notes: See disclosure page for statement regarding Phase II Feasibility Study. Bloom Lake Phase II proven and probable reserves are based on the Phase II Feasibility Study. Bloom Lake Phase II mineral reserves include Bloom Lake Phase I mineral reserves as of the effective date of the mineral reserve estimate reported in the Phase II Feasibility Study.



		I HAJL II -	FEASIBILITY STU	וטנ		
		Mineral Resourc	e Estimate for Bloom	Lake		
Category	Tonnage (dry) (M dmt)	Fe (%)	CaO (%)	Sat (%)	MgO (%)	Al ₂ O ₃ (%)
Measured	379.1	30.2	1.4	4.4	1.4	0.3
Indicated	514.4	28.7	2.5	7.7	2.3	0.4
Total M+I	893.5	29.3	2.1	6.3	1.9	0.4
Inferred	53.5	26.2	2.8	8.0	2.4	0.4
		Mineral Reserv	e Estimate for Bloom l	_ake		
	Diluted Ore					
Category	Tonnage (dry) (M	Fe (%)	CaO (%)	Sat (%)	MgO (%)	Al ₂ O ₃ (%)
	dmt)					
^o roven	346.0	29.9	1.5	4.7	1.4	0.3
Probable	461.0	28.2	2.6	7.9	2.5	0.6
Total P&P	807.0	29.0	2.2	6.5	2.0	0.5

Notes:

Phase II reserves and resources are based on the Phase II Feasibility Study. Phase II reserves and resources include Phase I reserves and resources as of the effective dates of the mineral reserve and mineral resource estimates reported in the Phase II Feasibility Study. The Phase II mineral resource estimate was prepared by or under the supervision of Pierre-Luc Richard, P. Geo, of BBA Inc. Mr. Richard is an independent qualified person, as defined by NI 43-101. The effective date of the estimate is April 19, 2019. The Phase II mineral reserve estimate was prepared by or under the supervision of Isabelle Leblanc, P. Eng., of BBA Inc. Ms. Leblanc is an independent qualified person, as defined by NI 43-101. The effective date of the estimate is May 17, 2019. Phase II mineral reserves are included in the Phase II mineral resources

COMPANY PROJECTS MINERAL RESOURCES & RESERVES



TSX: CIA | ASX: CIA | OTCQX: CIAFF

	CHAMPION IRON LIMIT	ED - MINERAL	RESOURCES	(MILLION D	RY METRIC	TONNES)					
PROPERTY GROUP		MEASURED		INDICATED		MEAS	MEAS + IND		ERRED	couper	
PRUPERIT	GRUUP	Mt	Fe%	Mt	Fe%	Mt	Fe%	Mt	Fe%	SOURCE	
Bloom Lake	Bloom Lake	379	30.2	514	28.7	894	29.3	54	26.2	Bloom Lake Phase II proven and probable reserves are based on the Phase II Feasibility Study. Bloom Lake Phase II mineral reserves include Bloom Lake Phase I mineral reserves as of the effective date of the mineral reserve estimate reported in the Phase II Feasibility Study.	
	Fire Lake North (West Area)	24	35.4	405	32.6	429	32.7	329	30.9		
	Fire Lake North (East Area)	3	34.2	262	29.6	265	29.6	192	28.7		
	Fire Lake North (Subtotal)	27	35.2	667	31.4	694	31.5	522	30.1		
Consolidated Fire Lake*	Don Lake	-	-	-	-	-	-	-	-	Historical estimates. See note 4.	
	Bellechasse	-	-	=	-	-	-	215	28.7		
	Oil can	-	-	-	-	-	-	967	33.2		
	Total	27	35.2	667	31.4	694	31.5	1,704	31.7		
Moiré Lake*	Moiré Lake	-	-	164	30.5	164	30.5	417	29.4	Historical estimates. See note 2.	
	Peppler Lake	-	-	327	28.0	327	28.0	216	27.5		
	Lamêlée North	-	-	272	29.4	272	29.4	653	30.5		
Quinto Claims*	Hobdad	-	-	-	-	-	-	508	27.4	Historical estimates. See note 5.	
Quinto cianno	Lac Jean	-	-	-	-	-	-	-	-	installed lead estimates. See note 5.	
	Faber	-	-	-	-	-	-	-	-	<u>·</u>	
	Total	-		599	28.6	599	28.6	1,377	28.9		
Lamêlée South*	Lamêlée South	-	-	75	31.6	75	31.6	229	30.5	Historical estimates. See note 3.	
Harvey Tuttle*	Harvey Tuttle	-	-	-	-	-	-	947	23.2	Historical estimates. See note 6.	
O'Keefe-Purdy	O'Keefe-Purdy	-	-	-	-	-	-	-	-		
Kami*	Rose North	236	30.3	313	30.5	549	30.4	287	29.8		
	Rose Central	250	29.4	295	28.5	544	28.9	161	28.9	Historical estimates. See note 1.	
	Mills Lake	51	30.5	131	29.5	181	29.8	75	29.3	mistorical estimates. See Mute 1.	
	Total	537	29.9	738	29.5	1,275	29.7	523	29.5		
	TOTAL	943	30.2	2,757	29.7	3,699	29.9	5,250	28.9	Partially historical estimates. See notes 1 through 6.	

	CHAMPION IRON LIM	1ITED - MINERA	L RESERVES	(MILLION DI	RY METRIC	TONNES)		
PROPERTY	GROUP	PROVEN		PROE	PROBABLE		Р&Р	SDURCE
		Mt	Fe%	Mt	Fe%	Mt	Fe%	Source
Bloom Lake	Bloom Lake	346	29.9	461	28.2	807	28.9	Bloom Lake Phase II proven and probable reserves are based on the Phase II Feasibility Study. Bloom Lake Phase II mineral reserves include Bloom Lake Phase I mineral reserves as of the effective date of the mineral reserve estimate reported in the Phase II Feasibility Study.
	Fire Lake North (West Pit)*	21	36.2	268	33.4	289	33.6	
Consolidated Fire Lake	Fire Lake North (East Pit)*	3	34.2	173	30.2	176	30.3	Historical estimates. See note 4.
	Fire Lake North (Subtotal)*	24	36.0	441	32.2	465	32.4	
Kami	Rose deposits (Single Pit)*	393	29.0	125	28.2	517	28.8	Historical estimates. See note 1.
	TOTAL	762	29.6	1,026	29.9	1,789	29.8	Partially historical estimates. See notes 1 and 4.

Notes:

^{*} The historical mineral resources and reserves are historical estimates and should not be relied upon. A qualified person has not done sufficient work to upgrade or classify the historical estimates as current mineral resources or mineral reserves.

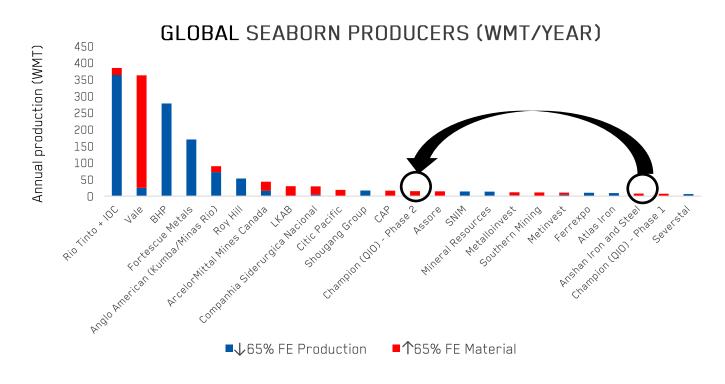
^{**} Certain reserves and resources mentioned are foreign estimates from an Australian perspective.

BLOOM LAKE PHASE II



POSITIONING AS A GLOBAL LEADER BY PRODUCTION AND RESERVES


- → Focus on creating value per share
- → With most high-grade iron ore production coming from Brazil and globally integrated steel makers, Champion is one of the only independent producers of high-grade iron ore globally
- → Over 70% of the global high-grade iron ore exports are from Brazil
- → Phase II would further position Champion as one of the largest high-grade iron ore producers in the world



BLOOM LAKE MINE SITE



THE MINE SITE CONSISTS OF THREE PITS, A TAILINGS COMPLEX AND PROCESSING FACILITY, A VIRTUAL SITE VISIT IS AVAILABLE AT WWW.CHAMPIONIRON.COM





WORLD CLASS PORT INFRASTRUCTURE WITH ACCESS TO DEEP WATER BERTH




STRUCTURAL IMPROVEMENTS



INVESTMENTS CONTRIBUTING TO COST REDUCTIONS SINCE THE RECOMISSIONING IN 2018

New multi-user berth



New 3.5km overland conveyor



Re-engineered recovery circuit



New tailings pumping system



TSX: CIA | ASX: CIA | OTCQX: CIAFF

NOTES ON HISTORICAL ESTIMATES USED IN THE PRESENTATION

- 1. The historical Kami Project resource estimates are based on the National Instrument 43-101 technical report entitled "Feasibility Study of the Rose Deposit and Resource Estimate for the Mills Lake Deposit of the Kamistiatusset (Kami) Iron Ore Property, Labrador" prepared for Alderon Iron Ore Corp. by BBA Inc., Stantec and Watts, Griffis and McOuat Ltd. dated January 9, 2013 and having an effective date of December 17, 2012. The historical Kami Project reserve estimates are based on the National Instrument 43-101 (NI 43-101) technical report entitled "Updated Feasibility Study of the Kamistiatusset (Kami) Iron Ore Property, Labrador" prepared for Alderon Iron Ore Corp. by BBA Inc., Gemtec Ltd., Watts, Griffis and McOuat Ltd. and Golder Associates Ltd. dated October 31, 2018 and having an effective date of September 26, 2018. Kami Project mineral resources include Kami Project mineral reserves. The historical mineral resources and reserves mentioned are strictly historical in nature, are non-compliant with NI 43-101 and the JORC Code (2012 edition) and should therefore not be relied upon. A qualified person or competent person has not done sufficient work to upgrade or classify the historical estimates as current "mineral resources", "mineral reserves" or "ore reserves", as such terms are defined in NI 43-101 and the JORC Code (2012 edition), and it is uncertain whether, following evaluation and/or further exploration work, the historical estimates will be able to be reported as mineral resources, mineral reserves or ore reserves in accordance with NI 43-101 or the JORC Code (2012 edition). Champion is not treating the historical estimates as current mineral resources, mineral reserves and resources are not material mining projects and are for properties adjacent to or near the Company's existing mining tenements and therefore the reports on these mineralisations have not been prepared in accordance with the JORC Code (2012 edition) and the ASX Listing Rules. As stated above, the Company has initiated work to
- 2. The historical Moiré Lake resource estimates are based on the NI 43-101 technical report entitled "Technical Report and Mineral Resource Estimate on the Moire Lake Property" by P&E Mining Consultants Inc. dated May 11, 2012 and having an effective date of March 28, 2012. The historical mineral resources mentioned are strictly historical in nature, are non-compliant with NI 43-101 and the JORC Code (2012 edition) and should therefore not be relied upon. A qualified person or competent person has not done sufficient work to upgrade or classify the historical estimates as current "mineral resources", "mineral reserves" or "ore reserves", as such terms are defined in NI 43-101 and the JORC Code (2012 edition), and it is uncertain whether, following evaluation and/or further exploration work, the historical estimates will be able to be reported as mineral resources, mineral reserves or ore reserves and resources are not material mining projects and are for properties adjacent to or near the Company's existing mining tenements and therefore the reports on these mineralisations have not been prepared in accordance with the JORC Code (2012 edition) and the ASX Listing Rules.
- 3. The historical Lac Lamêlée resource estimates are based on the National Instrument 43-101 (NI 43-101) technical report entitled "NI 43-10 Technical Report and Mineral Resource Estimate on the Lac Lamêlée South Resources Quebec Canada" by Met-Chem, a division of DRA Americas Inc. dated July 28, 2017 and having an effective date of January 26, 2017. The historical mineral resources mentioned are strictly historical in nature, are non-compliant with NI 43-101 and the JORC Code (2012 edition) and should therefore not be relied upon. A qualified person or competent person has not done sufficient work to upgrade or classify the historical estimates as current "mineral resources", "mineral reserves" or "ore reserves", as such terms are defined in NI 43-101 and the JORC Code (2012 edition), and it is uncertain whether, following evaluation and/or further exploration work, the historical estimates will be able to be reported as mineral resources, mineral reserves or ore reserves in accordance with NI 43-101 or the JORC Code (2012 edition). Champion Iron Limited is not treating the historical estimates as current mineral resources, mineral resources, mineral resources are not material mining projects and are for properties adjacent to or near Champion Iron Limited's existing mining tenements and therefore the reports on these mineralisations have not been prepared in accordance with the JORC Code (2012 edition) and the ASX Listing Rules.
- 4. The historical Consolidated Fire Lake resource estimates are based on the National Instrument 43-101 technical report entitled "Preliminary Feasibility Study of the West and East Pit Deposits of the Fire Lake North Project" by BBA Inc., PSE Mining Consultants Inc. and Rail Cantech Inc. dated February 22, 2013 and having an effective date of January 25, 2013. The historical mineral resources mentioned are strictly historical in nature, are non-compliant with NI 43-101 and the JORC Code (2012 edition) and should therefore not be relied upon. A qualified person or competent person has not done sufficient work to upgrade or classify the historical estimates as current "mineral resources", "mineral reserves" or "ore reserves", as such terms are defined in NI 43-101 and the JORC Code (2012 edition), and it is uncertain whether, following evaluation and/or further exploration work, the historical estimates will be able to be reported as mineral resources, mineral reserves or ore reserves in accordance with NI 43-101 or the JORC Code (2012 edition). Champion Iron Limited is not treating the historical estimates as current mineral resources, mineral reserves or ore reserves. These reserves and resources are not material mining projects and are for properties adjacent to or near Champion Iron Limited's existing mining tenements and therefore the reports on these mineralisations have not been prepared in accordance with the JORC Code (2012 edition) and the ASX Listing Rules.
- The historical Quinto Claims resource estimates are based on the National Instrument 43-101 technical reports entitled "Mineral Resource Technical Report, Peppler Project, Quebec" (as regards Lamêlée) and "Mineral Resource Technical Report, Hobdad Project, Quebec" (as regards Hobdad), each by G H Wahl & Associates Consulting dated February 15, 2013 and having an effective date of December 31, 2012. The historical mineral resources mentioned are strictly historical in nature, are non-compliant with NI 43-101 and the JORC Code (2012 edition) and should therefore not be relied upon. A qualified person or competent person has not done sufficient work to upgrade or classify the historical estimates as current "mineral resources", "mineral reserves" or "ore reserves", as such terms are defined in NI 43-101 and the JORC Code (2012 edition), and it is uncertain whether, following evaluation and/or further exploration work, the historical estimates will be able to be reported as mineral resources, mineral reserves or ore reserves or ore reserves in the JORC Code (2012 edition). Champion Iron Limited is not treating the historical estimates as current mineral resources, mineral reserves or ore reserves and resources are not material mining projects and therefore the reports on these mineralisations have not been prepared in accordance with the JORC Code (2012 edition) and the ASX Listing Nineral Popper Code (2012 edition) and the ASX Listing Nineral Resources are not material mining tenements and therefore the reports on these mineralisations have not been prepared in accordance with the JORC Code (2012 edition) and the ASX Listing Nineral Resources are not material mining tenements and therefore the reports on these mineralisations have not been prepared in accordance with the JORC Code (2012 edition) and the ASX Listing Nineral Resources are not material mining tenements.
- 6. The historical Harvey Tuttle resource estimates are based on the National Instrument 43-101 technical report entitled "Technical Report and Resource Estimate on the Harvey-Tuttle Property Québec, Canada" by P&E Mining Consultants Inc. dated April 13, 2011 and having an effective date of February 25, 2011. The historical mineral resources mentioned are strictly historical in nature, are non-compliant with NI 43-101 and the JORC Code (2012 edition) and should therefore not be relied upon. A qualified person or competent person has not done sufficient work to upgrade or classify the historical estimates as current "mineral resources", "mineral reserves" or "ore reserves", as such terms are defined in NI 43-101 and the JORC Code (2012 edition), and it is uncertain whether, following evaluation and/or further exploration work, the historical estimates will be able to be reported as mineral resources, mineral reserves or ore reserves in accordance with NI 43-101 or the JORC Code (2012 edition). Champion Iron Limited is not treating the historical estimates as current mineral resources, mineral reserves or ore reserves. These reserves and resources are not material mining projects and are for properties adjacent to or near Champion Iron Limited's existing mining tenements and therefore the reports on these mineralisations have not been prepared in accordance with the JORC Code (2012 edition) and the ASX Listing Rules.
- 7. Certain resources mentioned are foreign estimates from an Australian perspective.

THANK YOU!



TSX: CIA | ASX: CIA | OTCQX: CIAFF

